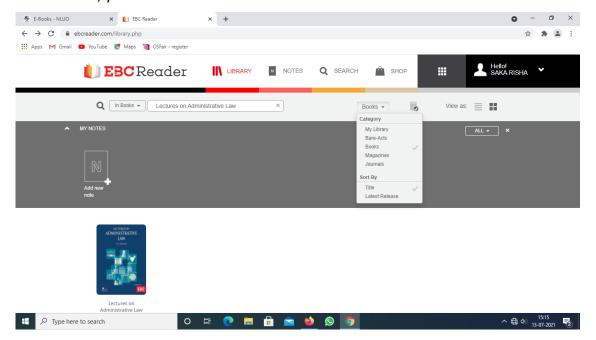
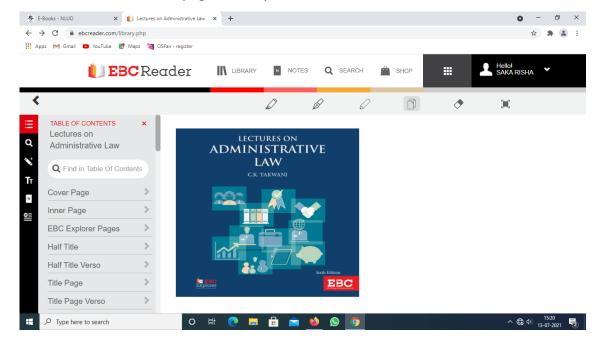
EBC Reader User Guide

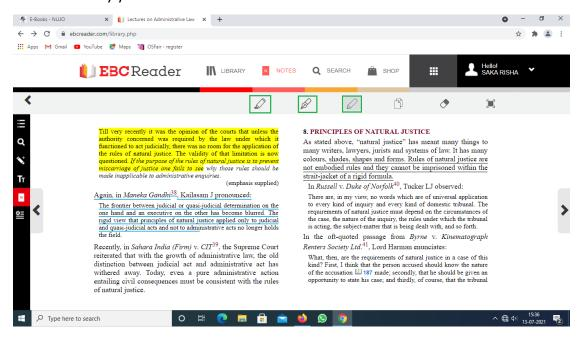
- 1. Open Google Chrome or Safari browser.
- 2. Click on the EBC reader icon available on the library page.
- 3. Move your cursor to Hello button at the right top. You can see the sign in button. Click on the sign in button. You will be prompted to enter your login details.
- 4. Your login credential is xxxxxxxxx@nluo.ac.in/password. For password, please contact library.
- 5. After logging in, you can search for any book published by EBC. Suppose, you want to search for a book 'Lectures on Administrative Law'. Please follow the below screenshot, you will be able to understand.




6. To view the contents of the book, click on that particular book image. You will be redirected to the book page. There you can see the table contents as below.



7. Now, you can browse through your desired chapters. Then you can highlight, underline with pen or pencil the contents of the book as if it is your book, which can be accessed by you later on also.



- 8. If you want to copy some portion of the book, then you can click on the 'Copy to Note' icon in the above screenshot and then select the portion which you want to copy and click on Copy to Note black button which is recently popped up.
- 9. Click on the N button at the left bar of the page. A notes page will open. There you can see whatever you have copied is available there. From there you can do the copy/paste.



10.	Please remember,	EBC reader do	es not	provide cha	apter w	vise do	wnload	like	others,
	and direct copying	of contents is	not pos	sible throug	gh this _l	platfori	m. First y	you ł	nave to
	copy to note, then	you can paste	to any	other word f	file.				